

# Background

The field of medical simulation has seen many contributions concerning the area of soft tissue modeling.

Suture is a complex tast in surgery and its simulation involves needle driving and thread-tissue interaction.

Most of the existing interaction models for suture are simplified, often need remeshing and don't necessarily rely on physical laws.

We propose a new method based on complementarity constraints capable of simulating all the key aspects of a suturing task.

## **Overview of our method**

#### **Deformation models:**

We use a finite element model of serially-linked elements based on beam theory for the deformation of the needle and the suture.

The soft tissue relies on a volumetric finite element method that can handle geometrically non-linear deformations.

#### No remeshing:

Constraints can be created anywhere, the forces applied on the embedded points being converted to equivalent forces applied on the vertices.

#### Interaction model:

We use complementarity constraints to model all the interactions of a suturing task: **Contact** between objects, autocollision of the suture thread. **Puncturing** of the needle tip when a threshold force is reached. **Cutting** of the needle tip and the resistance from the tissue. **Friction** for the contacts and for the suture inside the tissue. **Path** constraints sampled regurlarly ensure that the thread stay on the curve created by the needle.

### **Resolution:**

We use a Gauss-Seidel like algorithm to solve the system of constraints. Compliance warping enables us to compute a fast approximation of the compliance matrix.

# References

Stephane Cotin, Christian Duriez, Julien Lenoir, Paul Neumann and Steven Dawson. New approaches to catheter navigation for interventional radiology simulation. In Proceedings of MICCAI 2005, pages 534-542.

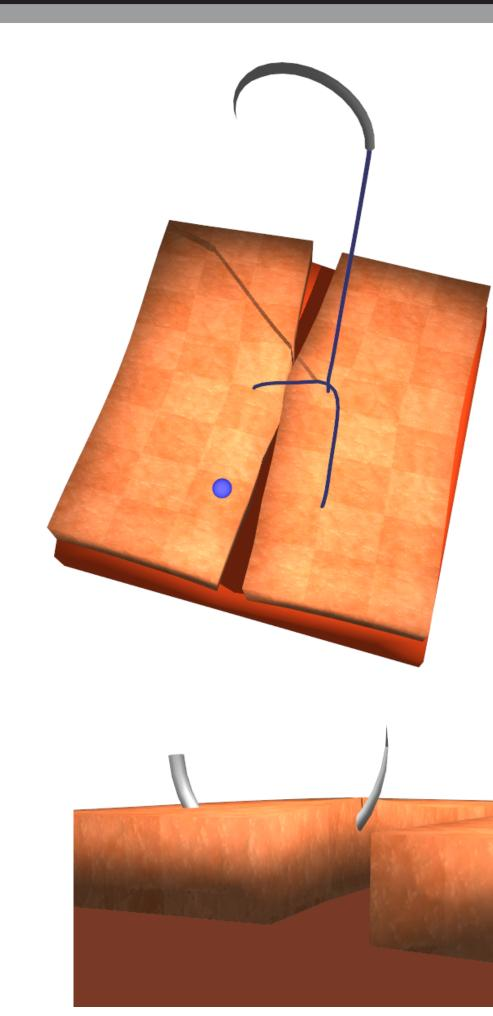
Christophe Guébert, Christian Duriez and Laurent Grisoni. Unified processing of constraints for interactive simulation. In Proceedings of VRIPHYS 2008.

Matthieu Nesme, Paul G. Kry, Lenka Je ábková and François Faure. Preserving topology and elasticity for embedded deformable models. In Proceedings of SIGGRAPH 2009.

Guillaume Saupin, Christian Duriez, Stephane Cotin and Laurent Grisoni. Efficient contact modeling using compliance warping. In Proceedings of CGI 2008.

# SUTURING SIMULATION BASED ON COMPLEMENTARITY CONSTRAINTS Christophe Guébert, Christian Duriez, Stephane Cotin, Jérémie Allard, Laurent Grisoni **Project-Team Alcove (INRIA), France.**

# Constraints

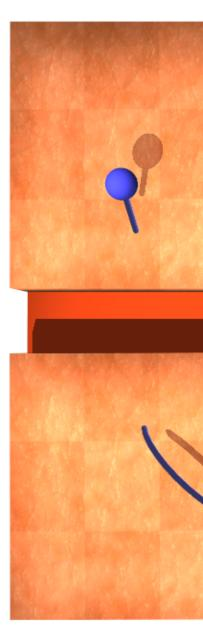


in that path.

elements.

it is moved up.

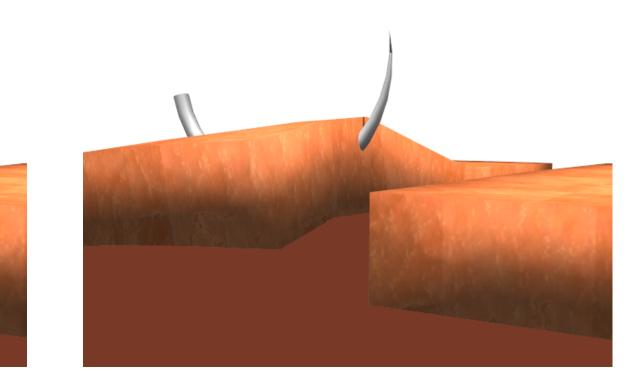
### Results



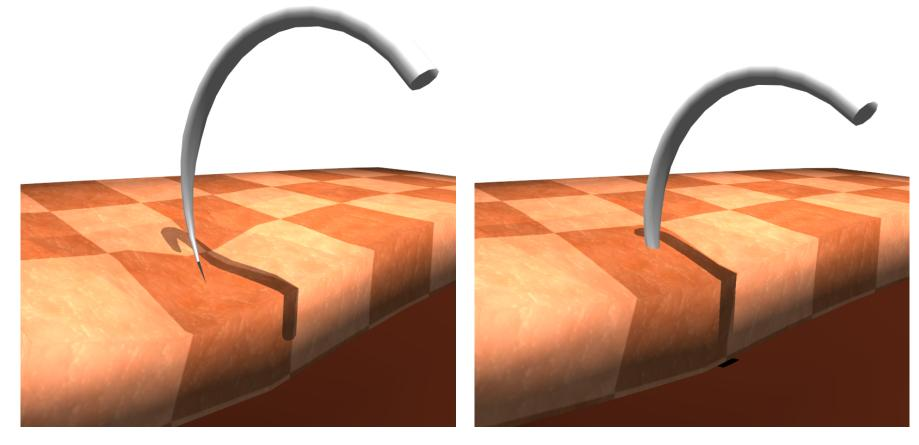
Exemple of a simple suturing task. The tissue is structured in two layers, stiff on top and softer on the bottom. The top layer representing the skin is separated in two halves and the objective is to perform a suture which will join the two parts. We show that several virtual suture points can be simulated and that we can pull on the thread for tightening the suture while capturing and solving the contacts between the parts of the skin layer. The needle and the thread are modeled by 100 beam elements and the soft tissue by 300 hexaedrons. The simulation runs over 25 fps on a Core2Duo 2.66GHz with 2GB RAM.

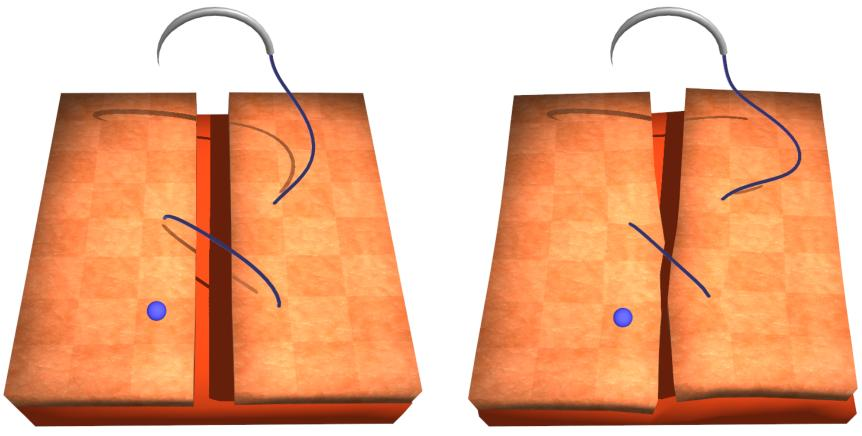
Unilateral constraints are created by the collision detection algorithm to model contacts: contact between the soft tissue walls, between the tissue and the needle or the thread and autocollision of the suture thread.

We model dry friction during contact using the Coulomb's friction law.

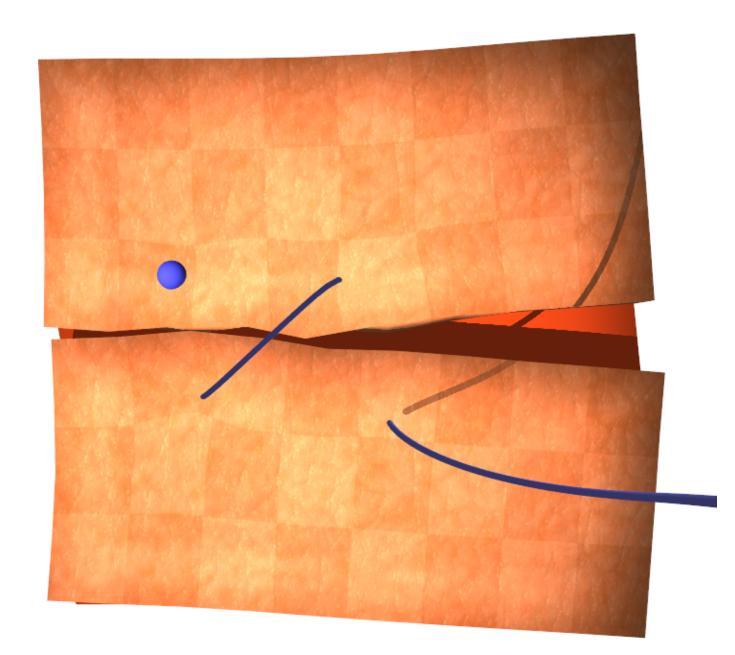


We create bilateral constraints on the curve created by the needle tip to ensure that the needle shaft and the thread stay





Constraints are sampled regularly within the soft tissue and are static relatively to the motion of the surrounding tissue



{christophe.guebert, laurent.grisoni}@lifl.fr, {christian.duriez, stephane.cotin, jeremie.allard}@inria.fr

Figure: the tissue deformation follows the needle motion when

Contact between the needle tip and the tissue is modeled differently: if the interaction force reaches a puncturing force threshold, the needle starts penetrating the soft tissue.

When moving inside the tissue, the needle and surgical thread are slowed down by friction due to the tissue. A Karnopp friction model is used. Figure: tightening a suture and releasing the thread, without friction and then with friction.

